

WEDGEWOOD WEST

BUILDING B | 4660 NEW DESIGN ROAD | FREDERICK, MD



PROPERTY HIGHLIGHTS

OVERVIEW

- 103,471 SF high bay warehouse
- 2 suites avilable for lease (Suite I 6,936 SF & Suite L 26,805 SF)
- Plug & Play / Move-in ready
- Part of a 6 building, 675,000 SF industrial park
- Premier Route 85 Corridor location

• Tilt-up concrete construction

- Features a visually pleasing neutral palette with stone accent
- 40' x 50' Column spacing
- Two 9' x 10' dock doors per bay with drive-in capability
- 30' clear ceiling height
- 115' truck court
- ESFR sprinklers

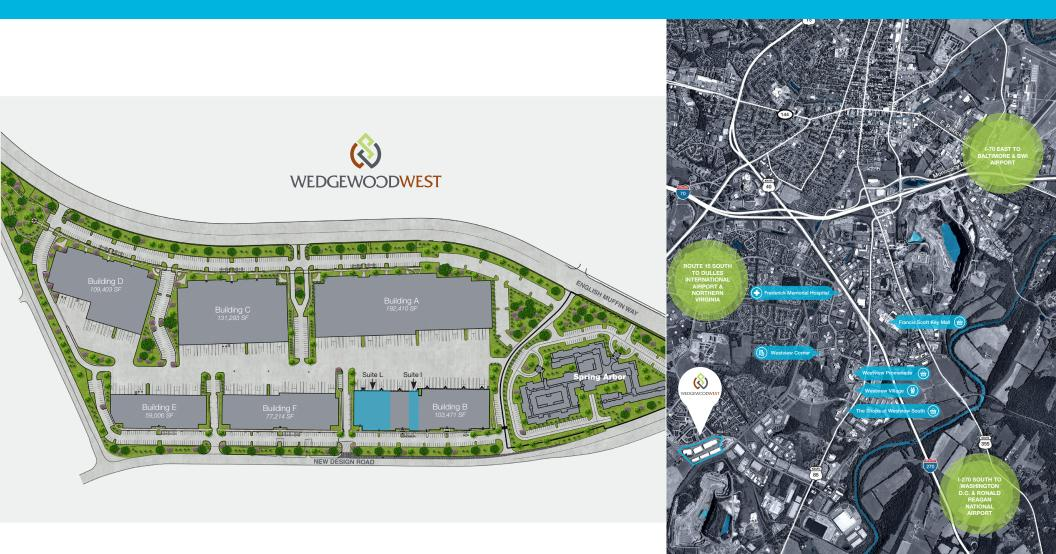
ADDITIONAL FEATURES

- 1.5 Spaces per 1,000 square feet leased
- Convenient access to a large variety of retail amenities and professional services
- Situated near the crossroads of I-270 and I-70
- TransIT bus stop location nearby
- Access to downtown MARC train connection to Washington, D.C.





PREMIER ROUTE 85 CORRIDOR LOCATION



33,741 SQUARE FEET AVAILABLE IN 2 SUITES

BRAD BENNA bbenna@mataninc.com

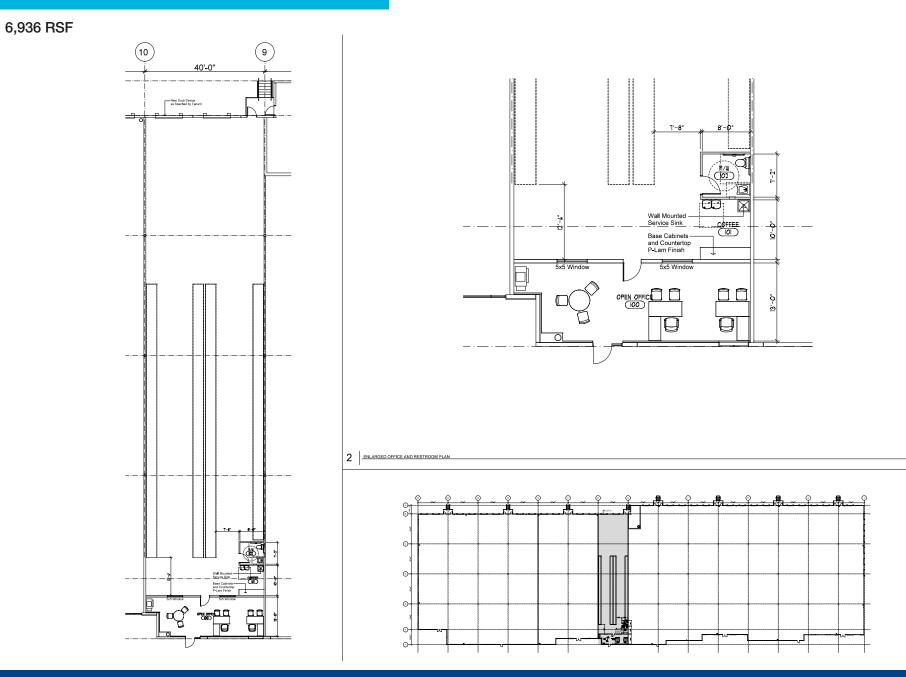
www.mataninc.com

4600 Wedgewood Blvd, Suite A, Frederick, MD 21703 (301) 694.9200



4660 NEW DESIGN ROAD: BUILDING B SUITE I

AVAILABLE JULY 1



BRAD BENNA bbenna@mataninc.com

www.mataninc.com

4600 Wedgewood Blvd, Suite A, Frederick, MD 21703 (301) 694.9200

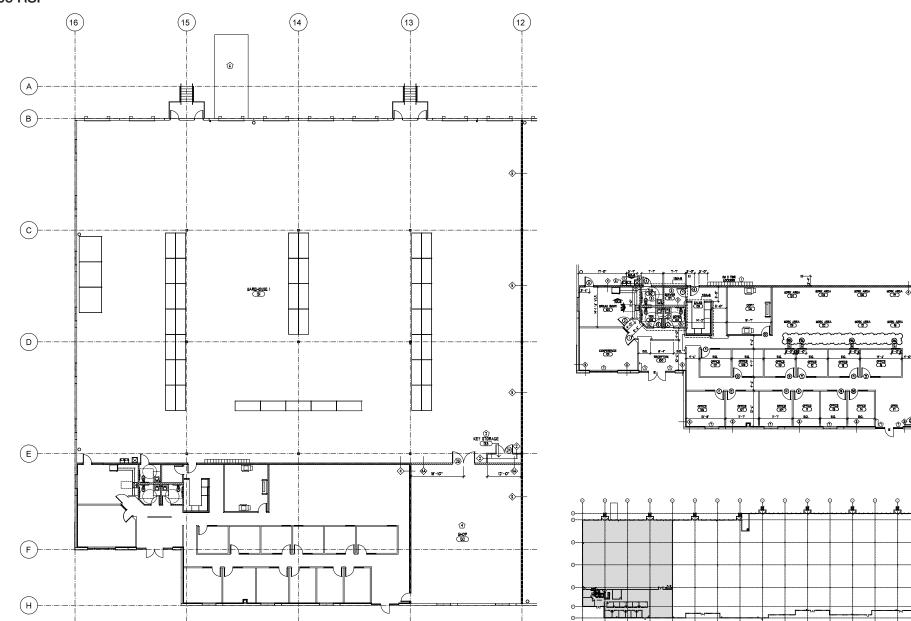


1/4" = 1"-0"

4660 NEW DESIGN ROAD: BUILDING B SUITE L

NOW AVAILABLE

26,805 RSF





BRAD BENNA bbenna@mataninc.com 4600 Wedgewood Blvd, Suite A, Frederick, MD 21703 (301) 694.9200