







PREPARED BY:



LOUIE PEPPER DRIVE CLINTON, MD 20735

TABLE OF CONTENTS

- Regional Map 3
- About Prince George's County 4
- Aerial Amenities Map 5
- Property Overview 6
- Site Plan 7
- Schedule 8
- Concept Renderings 9
- **11** Matan Overview
- **12** Development Highlights
- **13** Contact Information











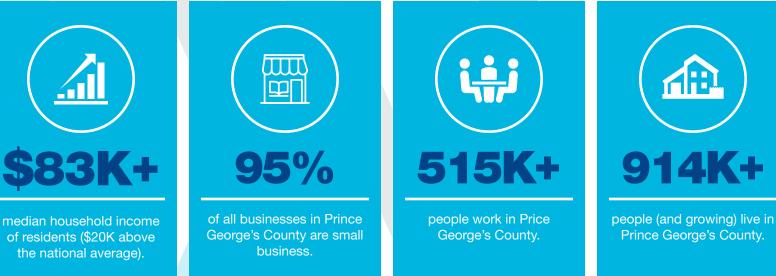


ABOUT **PRINCE GEORGE'S** COUNTY

Prince George's County is included in the Washington metropolitan area. The county also hosts many federal governmental facilities, such as Joint Base Andrews and the United States Census Bureau headquarters.

Prince George's County has experienced tremendous growth over the past decade and is rapidly becoming the epicenter for economic development in the Washington metropolitan area.







call Prince George's County



Federal Agencies are based from the Nation's capital.





in the county, just miles



AERIAL AMENITIES MAP

Allentown Way Shopping Center

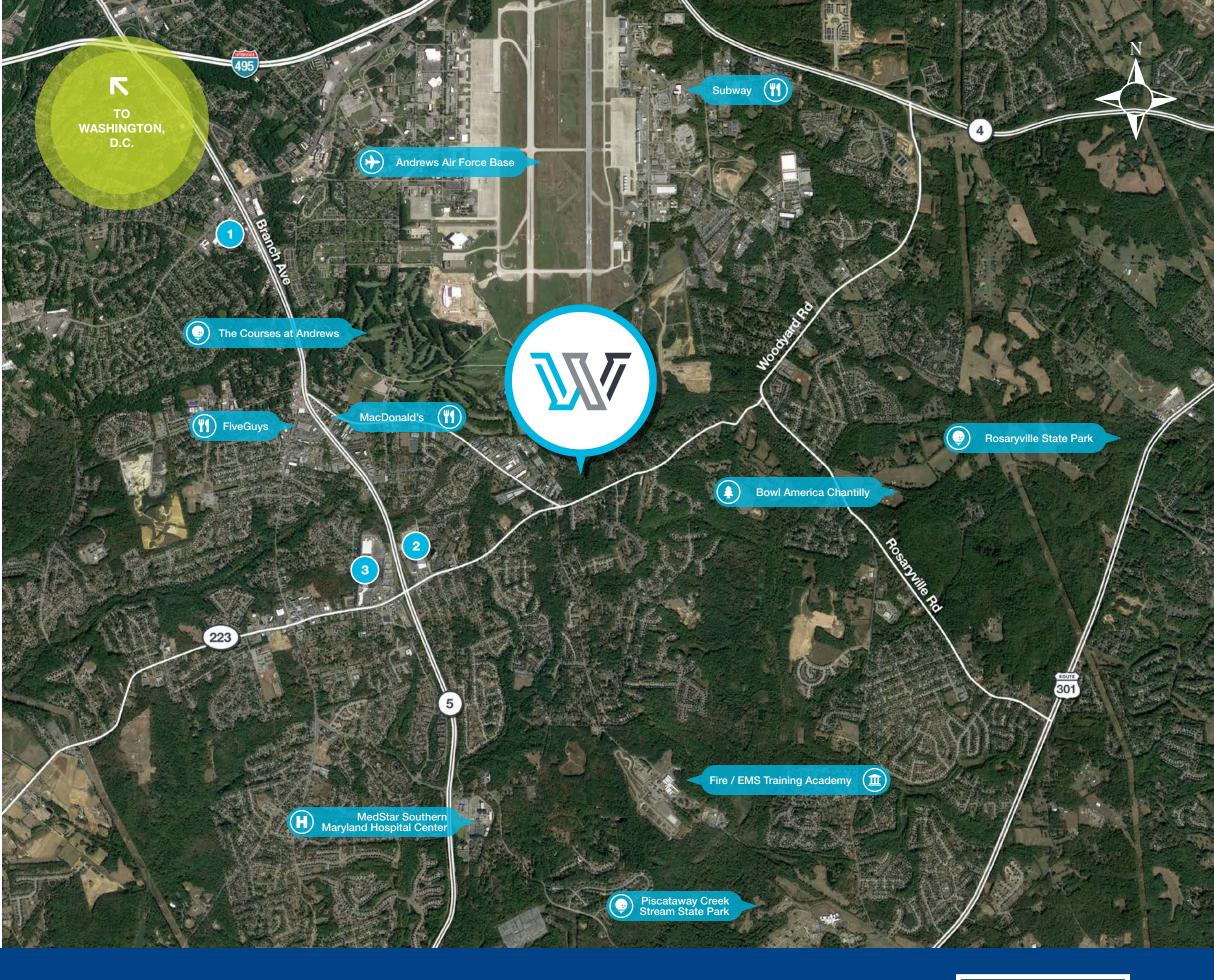
ALDI	Papi's Chicken
Allentown Liiquors	Royal Farms
BB&T	Roy's Car Wash
Domino's Pizza	Sabor Casero Bakery
El Papi Real Street Tacos	ShopSmart Outlet
Exxon	Sunoco
Johnny's Sub Shop	Topolino

The Landing

5 Star Beauty	Fitness 4 Less
ALDI	Marco's Pizza
Checkers	Panera Bread
Chick-fil-A	Popeyes
Dollar Store	Quickway Japanese Hibachi
Firehouse Subs	Tropical Smoothie Cafe

Woodyard Crossing Shopping Center

America's Best Wings	Marshalls
Arby's	Pam's Hallmark Shoppe
Capital One Bank	Pizza Hut
CVS	Ruby Tuesday
Chipotle Mexican Grill	Safeway
Dollar Tree	Staples
Eastern 88 Chinese	Starbucks
Exxon	T-Mobile
IHOP	Walmart
Lowe's	Wendy's







PROPERTY OVERVIEW

Name:	Woodyard Indus	strial Park
Address:	Louie Pepper Dr	rive, Clinton, MD 20735
Acreage:	13.2 acres plus 3.6 additional acres available for truck/van parking or outdoor storage	
Zoning:	I-4	
Building SF:	Building 1: 90,000 SF (18,000 SF mezzanine) Building 2: 75,000 SF (15,000 SF mezzanine) Total: 165,000 SF (198,000 SF with mezzanine	
Max FAR:	0.34	
Parking Spaces:	Building 1: 110 Building 2: 100	
Parking Ratio:	1.2 / 1000	
Trailer Drops:	10	
EV Charging Stations:	6	
Building Clear Height:	32'	
Dock Doors:	Buidling 1: 34 Building 2: 32	
Drive-In Doors:	1 per building	
Truck Court:	190'	
Typ. Column Spacing:	45' x 52'	
Speedbay:	60'	
Utilities:	Fiber: Gas: Electric:	Comcast, Verizon, Zayo Washington Gas Pepco






OUTDOOR





SCHEDULE

TASK DESCRIPTION	DATE
Construction Start	4/27/2022
Early TI Start	3/10/2023
Shell Substantial Completion	6/2/2023









(LA)









CONCEPT RENDERING

and the second state of th

10









CORE SERVICES : LEASING / DEVELOPMENT / ASSET MANAGEMENT / PROPERTY MANAGEMENT

HIGHLIGHTS

LEASING

Matan's approach to integrated leasing services fits each tenant's individual goals. Count on our leasing specialists to be there at every step from the initial showing through negotiations, tenant improvement coordination, expansions, and lease renewals. Thanks to a lack of bureaucracy and the expertise of our market-savvy brokers, we make decisions in days rather than weeks.

DEVELOPMENT

With over 4 million square feet of Class A warehouse space, bioresearch facilities, and office space successfully brought to market, Matan's development team knows how to deliver multimillion-dollar projects on time and on budget. Our project management team customizes your space, staying with you from concept through construction to ensure superior satisfaction.

ASSET MANAGEMENT

Maximizing returns starts with enhancing value. Matan's asset managers strategically evaluate each investment property from real estate and capital market perspectives identifying new efficiencies, finding innovative revenue opportunities, and mitigating risk.

PROPERTY MANAGEMENT

Whatever it takes. That's the mantra of our experienced property management team. We vigilantly meet the day-to-day needs of each property while keeping an eye on opportunities to maximize operational efficiencies and create quality tenant experiences.



- •
- ٠
- •
- •
- •
- ٠
- •
- Asset mix includes office, industrial, lab, retail, multi-family and land development
- Full-service approach with in-house property management



MATAN Company

OVERVIEW

- Private commercial real estate investment firm
- Headquartered in Frederick, Maryland
- Family owned and operated since 1976
- Long and established history in the Washington, D.C. region
- Over 6.5 million square feet of existing commercial assets
- Over \$2 billion of asset value
- 4 million square feet of entitled space in development pipeline
- 1,300 multi-family units across multiple markets



DEVELOPMENT HIGHLIGHTS

NCI-Frederick National Laboratory for Cancer Research

Riverside Research Park

- 332,088 Square Feet
- Laboratory, cGMP Manufacturing, Class A Office
- 32 Acre campus within 177 acre research park
- 15-month project

Wedgewood West

6-Building Industrial Park

- 675,000 Square Feet
- 6 Class A High Bay Warehouses
- 43 Acre site
- 30-month project

Dulles North

Redefining Class A Office Space in Frederick

- 154,125 Square Feet
- Class A Office
- 9.65 Acre site with 4.5 acre amenity park

NIAID/VCR Vaccine Pilot Plant

Operated by SAIC-Frederick

- 129,600 Square Feet
- Research Facility and Vaccine Pilot Plant (secure)
- 15 Acre Wedgewood IV campus

Federal Emergency Management Agency

Wedgewood South – High Bay Warehouse

- 225,000 Square Feet
- High Bay Warehouse build-to-suit (Secure)
- 26 Acre Wedgewood South campus



NCI-Frederick National Laboratory Riverside Research Park

NIAID/VCR Vaccine Pilot Plant Operated by SAIC-Frederick



Wedgewood West 6-Building, 675,000 SF Industrial Park



Riverside Five Redefining Class A Office Space in Frederick

Matan Headquarters Wedgewood II





Federal Emergency Management Agency Wedgewood South – High Bay Warehouse





MATAN

(301) 694-9200
MATANINC.COM

JP Matan Director of Leasing jpmatan@mataninc.com

James Matan Leasing & Acquisitions jmatan@mataninc.com

